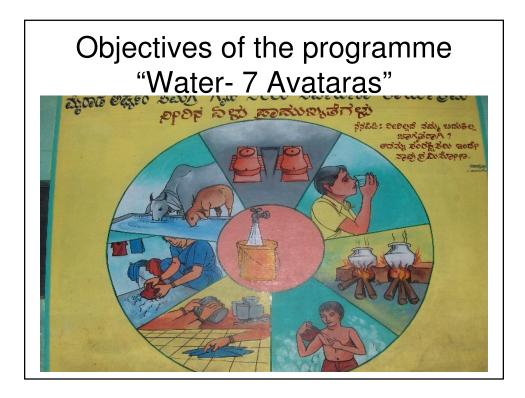
## MYRADA KOLAR PROJECT

#### MYRADA ARGHYAM PARTICIPATORY INTEGRATED DOMESTIC WATER MANAGEMENT PROGRAMME



SI.no	Particulars	Gollahalli	Kongrahalli	total
1	Total families	145	128	273
2	Total population	853	657	1510
3	Total livestock	331	269	600
4	Total CBOs	9	6	15
5	No. of schools	3	3	6
6	No of community buildings	1	1	2
7	No. of toilets(before)	8	12	20
8	Existing water sources	2 cisterns	3 cisterns	5
		0	1 hand pump	1
		1 open well	0	1
9	Name of GP	Kamasamudra	Kamasamudra	1
10	No of GP members	1	3	4

### Sensitization & capacity building

SI. no	Category	No. of trainings conducted
1	Water Management committee	5
2	Gram panchayat	2
3	School children	4
4	Users	8
5	CBOs	30
6	Exposure	2
7	Wall paintings	12

SI.no	Activities	Gollahalli Planned/achieved	Kongrahalli Planned/achieved	Total	% of achievement
		Thanned/demetred	Thanned/domeved		
1	Roof top rain water	15/13	54/54	69/67	97.10
2	harvesting Eco-san toilets	59/59	63/62	122/121	99.18
3	Regular toilets	10/01	21/17	31/18	58.06
4	Users contributions	133525-00	181841-00	315366-00	100
5	GP contribution	73200-00	98400-00	171600-00	-

# An analysis of water requirement & sources (per day)


SI.No	Particulars	Gollahalli	Kongrahalli	Total
1	Total water requirement (at present)	46914 Itrs	36131 ltrs	83045 Itrs
2	Total water requirement (by 2027)	64350 Itrs	50600 Itrs	114950 ltrs
3	Currently available from cisterns	10000 ltrs	15000 ltrs	25000 Itrs
4	Quality of present drinking water	Hard&salty- not suitable for drinking ( as per PHE)	Hard – result not known	-
5	Availability of Roof top rain water expected	570 ltrs	2367 Itrs	2937 Itrs
6	Average rain fall	750 mm	750 mm	-
7	Roof top rain water harvested (May to December 2007 )	433 ltrs	900 Itrs	1333 ltrs
6	Area of roof top rain water harvest	566 sqmt	2039 sqmt	2605 sqmt
7	Proposed to supply through OHT	50000 liters	50000 liters	


SI. no	Purposes	%
1	Bathing	36.36
2	Washing cloths	36.36
3	Toilets	9.1
4	Cleaning of house	5.45
5	Drinking	5.45
6	Washing vessels	3.64
7	Cooking	3.64
	Total	100

Toilet Programme				
	Gollahalli	Kongrahalli	Total	
No. of toilets (before)	8	12	20	
% of families with toilets	5.50%	9.30%	7.30%	
No. of toilets (Constructed)	60	74	134	
Fotal toilets	68	86	154	
% of families with toilets	47%	67%	56%	




























#### Usage of roof top rain water



